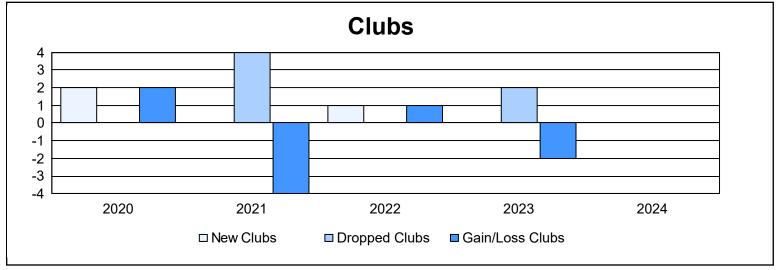
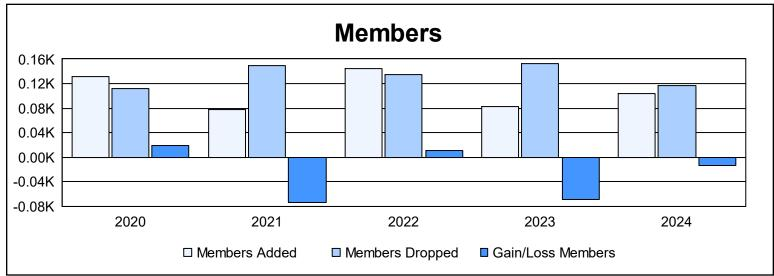
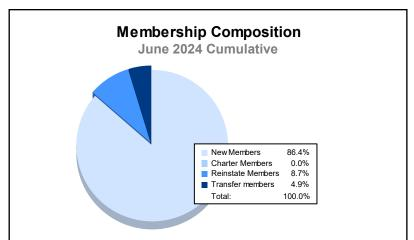
District 14 D

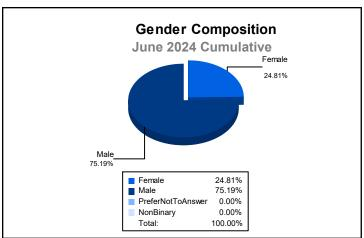
As of June 2024 Cumulative

Year	New Clubs	Dropped Clubs	Gain/ Loss Clubs	New Members	Charter Members	Reinstate Members	Transfer Members	Total Member Added	Total Members Dropped	Gain/ Loss Members
2019-2020	2	0	2	63	56	4	8	131	112	19
2020-2021	0	4	-4	64	6	1	6	77	150	-73
2021-2022	1	0	1	101	33	3	8	145	134	11
2022-2023	0	2	-2	65	2	4	12	83	152	-69
2023-2024	0	0	0	89	0	9	5	103	116	-13
Average	1	1	-1	76	19	4	8	108	133	-25









MBR0065 Page 2 of 2 8/14/2024 5:23:19PM